

### 2024 FACILITY IMPROVEMENT PLAN

### **EXECUTIVE SUMMARY**

### **Executive Summary:**

The administration recommends the consideration of \$25,000,000 worth of improvements for 2024. Improvements are being planned at most PHM facilities. A team of administrators, including Director of Facilities Joe Winters, Associate Director of Facilities Jason Messner, and Chief Operating Officer Dr. Aaron Leniski, utilized information from the 2023 Facility Assessment, Principal and Administrator meetings, and feedback from other stakeholders to create the scope of recommended work. The list was reviewed and prioritized based on the following improvement criteria: safety and security, learning environment, replacement cycles, and the district's goal of maintaining and improving the overall appearance and function of each educational facility to create optimal learning opportunities.

These planned improvements will be financed through a Lease Rental and follow the district's debt service management plan to maintain a stable tax rate. currently the lowest school district tax rate in St. Joseph County. Additional information related to the district's fiscal health, debt service plan, and the legal steps for borrowing will be presented to the board in January. The administration anticipates projects would begin as early as Spring of 2024, with most items planned for Summer 2024 and school year 2024-25.

Due to the extensive list of planned projects, the current competitive state of the labor market, and delays in the national supply chain, it best serves the district to continue to <u>proactively plan projects</u> in order to schedule and possibly complete the work during periods in which students and staff are not in the school buildings. Professional service agreements are being presented tonight for your consideration These recommended partnerships play a pivotal role in the strategic planning and execution of capital improvements. These agreements establish a structured framework with professionals such as <u>architects</u>, <u>engineers</u>, <u>and project managers</u> to perform facility upgrades and necessary maintenance, ultimately enhancing the overall learning environment for students and optimizing the allocation of resources.

### District Boundaries & Map

The corporation encompasses approximately 135 square miles with the northern boundary along the Michigan state line, the eastern boundary along the Elkhart County line, the southern boundary along the Marshall County line, and the western boundary along the Harris, Penn, and Madison Township lines outside the Mishawaka city limits

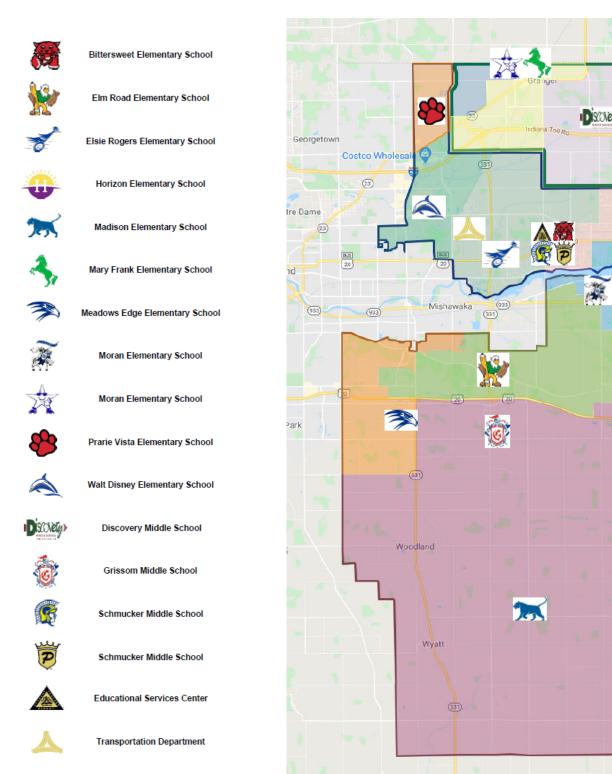
8 1

Waka

oid v.s. 20 Elkhart

1 18 3

Jamest



## PHM FACILITIES SNAPSHOT

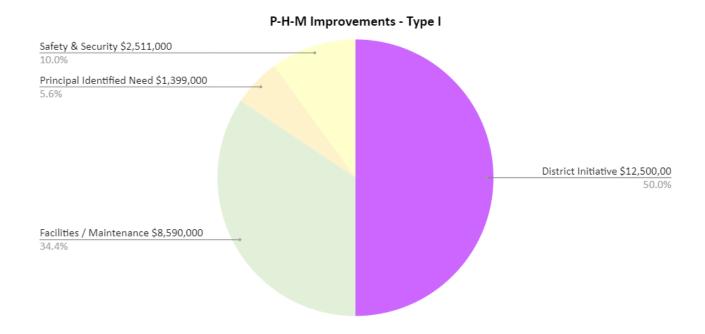
|                 | odnare rootage    | Year Build     | Year Kenovated                 | Years Since Kenovation | ADM           | Sq. Ft per Student  Site Space (acres) | Site Space (acre  |
|-----------------|-------------------|----------------|--------------------------------|------------------------|---------------|--|-------------------|
| Bittersweet     | 63,000            | 1980           | None                           | 43                     | 445           | 142                                    | 15                |
| Elm Road        | 63,440            | 1953           | 1987                           | 36                     | 484           | 131                                    | 30                |
| Elsie Rogers    | 55,774            | 1954           | 1968, 1982                     | 41                     | 334           | 167                                    | 12                |
| Horizon         | 91,884            | 1995           | 1995                           | 28                     | 651           | 141                                    | 15                |
| Madison         | 41,630            | 1939           | 1986                           | 37                     | 124           | 336                                    | 23                |
| Mary Frank      | 61,900            | 1958           | 1982, 2023                     | -                      | 401           | 154                                    | 40                |
| Meadow's Edge   | 57,224            | 1998           | 1998, 2023                     | _                      | 398           | 144                                    | 09                |
| Moran           | 58,684            | 1951           | 1982, 2002, 2023               | _                      | 411           | 143                                    | 33                |
| Northpoint      | 91,844            | 1998           | 1998                           | 25                     | 612           | 150                                    | 25                |
| Prairie Vista   | 66,268            | 1989           | 1989                           | 34                     | 498           | 133                                    | 40                |
| Walt Disney     | 63,332            | 1972           | 1992                           | 31                     | 521           | 122                                    | 15                |
|                 | Average = 65,000  | Average = 1971 | Average = 1994                 | 4                      | Average = 443 | 3 Average = 160                        |                   |
| MIDDLE SCHOOLS  | Square Footage    | Year Build     | Year Renovated                 | Years Since Renovation | ADM           | Sq. Ft per Student Site Space (acres)  | Site Space (acr   |
| Discovery       | 165,406           | 1996           | 1996, 2023                     | 27                     | 688           | 186                                    | 23                |
| Grissom         | 157,418           | 1968           | 2000                           | 23                     | 648           | 243                                    | 40                |
| Schmucker       | 179,016           | 1968           | 2000                           | 23                     | 966           | 180                                    | 40                |
|                 | Average = 167,000 | Average = 1977 | Average = 2000                 |                        |               | Average = 203                          |                   |
| HIGH SCHOOL     | Square Footage    | Year Build     | Year Renovated                 | Years Since Renovation | ADM           | Sq. Ft per Student Site Space (acres   | Site Space (acry  |
| Penn            | 581,621           | 1958           | 1964, 1974, 1990, 1996, & 2010 | 13                     | 3477          | 167                                    | 47                |
|                 |                   |                |                                |                        |               |  |                   |
| SUPPORT CENTERS | Square Footage    | Year Build     | Year Renovated                 | Years Since Renovation | ADM           |  | Site Space (acres |
| ESC             | 12,000            | 1975           | None                           | 47                     |               |  | 2                 |
| Bank Building   | 2,000             | 1985           | 1997                           | 25                     |               |  |                   |
| Transportation  | 19,923            | 1999           | 1999                           | 23                     |               |  | 12                |
| SSC             | 24,100            | 1975           | 1999, 2020                     | 3                      |               |  | 2                 |
| Pennway         | 6,642             | Unknown        | 2016                           | 9                      |               |  | 33                |
|                 | 000 17            | 0,00           | 0700                           | •                      |               | Γ                                      |                   |

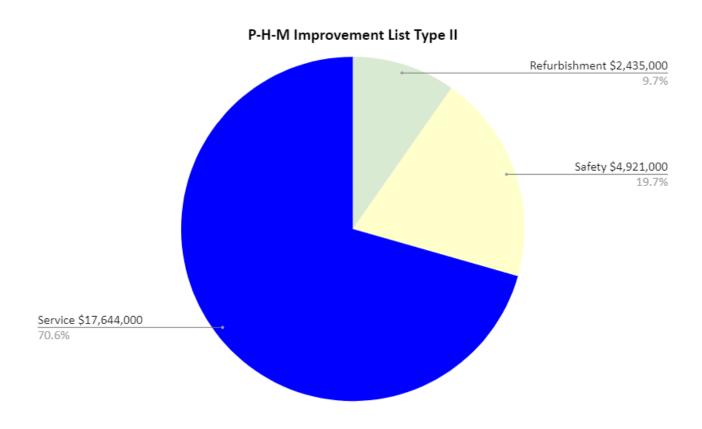
Overall Average Years Since Major Renovation

Total Square Footage Average Year Built

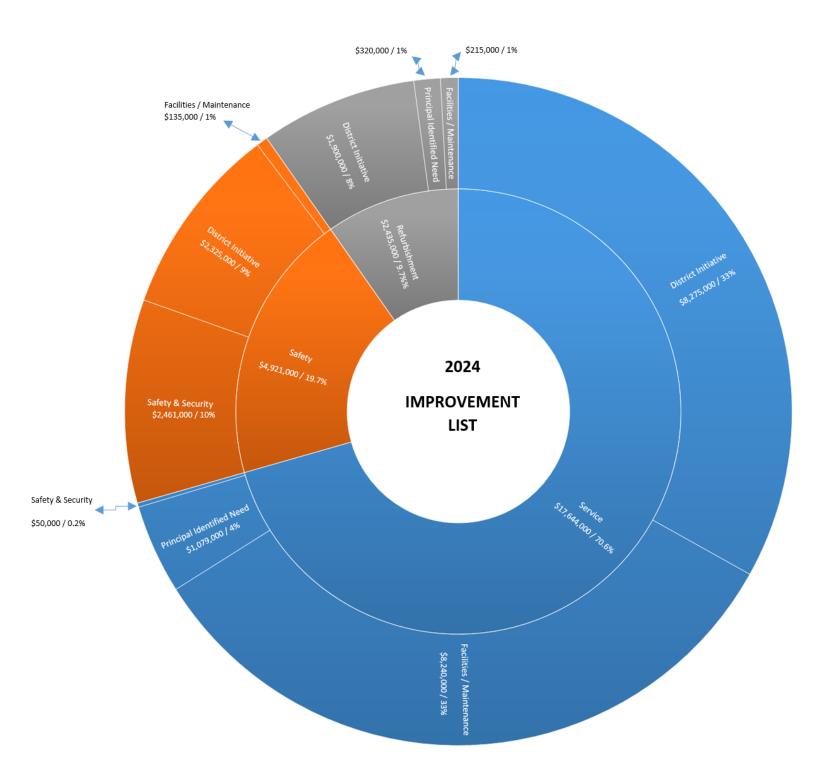
1,863,106 Total Acreage 477

### Improvements are categorized in two different ways:





### Combined Level I & II



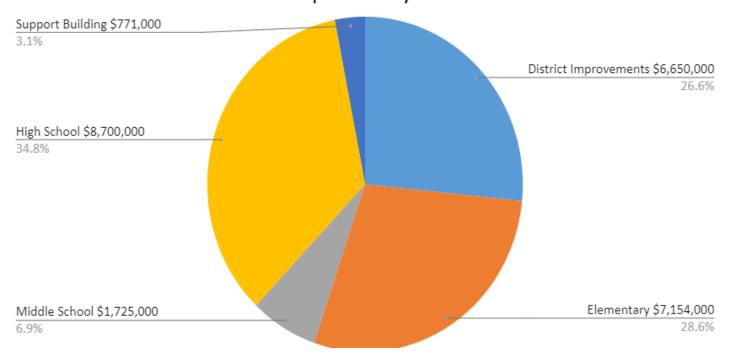
# 2024 P-H-M CAPITAL IMPROVEMENT PLAN

| 2,394,000<br>450,000<br>165,000<br>5,000<br>60,000<br>970,000<br>740,000<br>Average 894,250 |                        | 445  | -                          |          |
|---|------------------------|------|----------------------------|----------|
| 2 2   |                        |      | <b>+</b>                   |          |
| 2   |                        | 484  | \$ 4,946.28                |          |
|   |                        | 334  | \$ 1,347.31                |          |
|   | /0000                  | 651  | \$ 253.46                  |          |
|   | 0.0%                   | 124  | - \$                       |          |
|   | 00 0.8%                | 401  | \$ 523.69                  |          |
|   | 00 0.2%                | 398  | \$ 150.75                  |          |
|   | 3.9%                   | 411  | \$ 2,360.10                |          |
|   | 0.0%                   | 612  | - \$                       |          |
|   |                        | 498  | \$ 4,347.39                |          |
|   | 3.0%                   | 521  | \$ 1,420.35                |          |
|   | 50                     | 4879 | Average \$                 | 1,395.39 |
| Total \$ 7,154,000  | 00                     |      |                            |          |
| -   |                        |      |                            |          |
| 2024 Improvement \$   | % of Total Improvement | ADM  | Improvement \$ per Student |          |
| 8 105,000   | 000                    | 648  | \$ 162.04                  |          |
| \$ 100,000  | 000                    | 962  | \$ 100.50                  |          |
| \$ 1,520,000  | 6.1%                   | 889  | \$ 1,709.79                |          |
| Average 575,000   | 00                     | 2532 | Average \$                 | 657.44   |
| Total   \$ 1,725,000  | 00                     |      |                            |          |
| 2024 Improvement \$   | % of Total Improvement | ADM  | Improvement \$ per Student |          |
| 8,700,000   | 00 34.8%               | 3477 | \$ 2,502.16                |          |
|   |                        |      | Average                    | 2,502.16 |

| 2024 Improvement \$ % of Total Improvement | 0.0% | 751,000 3.0% | %0.0   2,000 | 15,000 0.1% | %0.0 | Average 154,200 | Total 771,000 |
|--|------|--------------|--------------|-------------|------|-----------------|---------------|
| f Total Improvement ADM Night School       |      | 3.0%         | 0.0%         | 0.1%        | 0.0% |                 |               |
| Young Adult                                | 36   |              |              |             |      |                 |               |

| OTHER EXPENSES | 2024 Improvement \$ | % of Total Improvement |
|----------------|---------------------|------------------------|
| District       | 6,650,000           | 26.6%                  |
|                |                     | 26.6%                  |
| Takel land     | 000 000 30          | 64 40/                 |

### 2024 Improvement by Location



### 2024 P-H-M CAPITAL IMPROVEMENT PLAN BY THE NUMBERS

| ELEMENTARY SCHOOLS | Square Footage | 2024 Improvement \$ | 2024 Improvement \$ per sq ft |
|--------------------|----------------|---------------------|-------------------------------|
| Bittersweet        | 63,000         | -                   | \$0.00                        |
| Elm Road           | 63,440         | 2,394,000           | \$37.74                       |
| Elsie Rogers       | 55,774         | 450,000             | \$8.07                        |
| Horizon            | 91,884         | 165,000             | \$1.80                        |
| Madison            | 41,630         | -                   | \$0.00                        |
| Mary Frank         | 61,900         | 210,000             | \$3.39                        |
| Meadow's Edge      | 57,224         | 60,000              | \$1.05                        |
| Moran              | 58,684         | 970,000             | \$16.53                       |
| Northpoint         | 91,844         | -                   | \$0.00                        |
| Prairie Vista      | 66,268         | 2,165,000           | \$32.67                       |
| Walt Disney        | 63,332         | 740,000             | \$11.68                       |
| Average            | 64,998         | \$ 650,364          | \$10.27                       |

| MIDDLE SCHOOLS | Square Footage | 202 | 24 Improvement \$ | 2024 Improvement \$ per sq ft |
|----------------|----------------|-----|-------------------|-------------------------------|
| Schmucker      | 179,016        | \$  | 105,000           | \$0.59                        |
| Grissom        | 157,418        | \$  | 100,000           | \$0.64                        |
| Discovery      | 165,406        | \$  | 1,520,000         | \$9.19                        |
| Average        |                | \$  | 575,000           | \$3.47                        |

| HIGH SCHOOL | Square Footage | 2024 Improvement \$ | 2024 Improvement \$ per sq ft |
|-------------|----------------|---------------------|-------------------------------|
| Penn        | 581,621        | 8,700,000           | \$14.96                       |

| SUPPORT CENTERS | Square Footage | 2024 Improvement \$ | 2024 Improvement \$ per sq ft |
|-----------------|----------------|---------------------|-------------------------------|
| Pennway         | 6,642          | 0                   | -                             |
| ESC             | 12,000         | 5,000               | \$0.42                        |
| SSC             | 24,100         | 15,000              | \$0.62                        |
| Transportation  | 19,923         | 751,000             | \$37.70                       |
| Bank Building   | 2,000          | 0                   | -                             |

Average 12,933 154,200 \$7.75

### **Optimal Learning Environments:**

P-H-M aims to maintain and create optimal learning environments for our students to self-actualize as we prepare them for college and career readiness. This includes:

- 1. Overall Quality
  - a. quality school facilities have a lasting impact on the educational experiences and creative activities in which students and teachers are able to engage.
- 2. Improved Classroom Learning Environment
  - a. flexibility, openness, easy access to resources, and spaces designed to be adaptable.
  - b. In addition, it's important for learning environments to be clean and fresh to keep students motivated and focused.
- 3. The 21st century is one of change and ambiguity
  - a. schools must continuously review their curriculum, approaches to learning, and facilities to make sure they are equipped to respond to these changes and teach students the necessary skill sets to thrive in tomorrow's society

In an effort to provide transparency to school stakeholders about the types of building improvements that are being recommended for approval, the administration labels each project in two ways, type I and type II. Each project has an estimated budget. Actual costs are competitively quoted or bid at the time of the planned improvement and may vary from the budget depending on market conditions.

### Type I:

These items are best labeled by the *location* of the identified need request. <u>Many of the items fit into one or more categories</u>. These items are adjusted from year to year based on the ongoing need of the item (i.e. an item may begin as a Principal Identified Need and then move into an ongoing Facility/Maintenance Improvement).

- 1. Safety & Security
  - Based on feedback and reports from P-H-M and Community Safety
     Personnel. Including, but not limited to, local Police, Fire, and EMTs, the
     Joseph County Safety Committee, the P-H-M Safe School Committee, the

Director of Safety and Security, Gibson Insurance, and school accident reports.

### 2. District Initiative

Items that are identified as administrative, initiatives, or projects. Many
of these items were identified in the 2016 and 2023 facility assessments
to strategically address the short and long-term needs of the district.

### 3. Principal Identified Need

 Each year building principals collaborate with their school community and stakeholders to provide feedback and requests related to improving the learning spaces at their facilities.

### 4. Facilities and Maintenance

 Feedback and reports from the P-H-M Operations Team. This includes maintenance and custodial staff members.

### Type II:

These items are best labeled by the type of improvement being made. Many of the items fit into one or more categories.

### 1. Service

a. Service items aim to improve or enhance how the building serves the school stakeholders and community.

### 2. Refurbishment

a. Proactive improvements that look to enhance and maintain the school environment for optimal learning and use.

### 3. Safety

a. Items and initiatives identified as important to maintain or improve the safe school environment.

### **Data-informed decision-making**

P-H-M uses a collection of information and the analysis of data to guide decisions that improve student success. The administration uses numerous sources of data to help prioritize projects and determine annual improvement plans. This includes, but is not limited to:

- 1. Conditional Facility Assessments (2016 and 2023)
- 2. OSHA Reports

- 3. Maintenance Work Order Reports & Records
- 4. School Incident Reports
- 5. Stakeholder Accident Reports
- 6. Workers' Compensation Reports
- 7. Gibson Insurance Risk Assessments

### A snapshot of facility condition considerations that inform improvement include but are not limited to:

- a. Structural Integrity:
  - i. Roofs, Load Bearing walls, Floors & Foundations
  - ii. Electrical:
    - 1. Main power supply
    - 2. Power distribution system (within each building)
    - 3. Fixtures
    - 4. Fiber Lines
    - 5. Generators
    - 6. Security
- b. Mechanical:
  - i. Plumbing (piping and components)
  - ii. HVAC
    - 1. Chillers/Cooling Towers
    - 2. Hot water
    - 3. Refrigeration
    - 4. Piping System
  - iii. Fire Sprinkler System
  - iv. Water Service
  - v. Sewage System
  - vi. Pool (Specific to High School)
- c. Building Envelope:
  - i. Energy efficiency/thermal binding
  - ii. Exterior walls
  - iii. Roofs
  - iv. Glazing
  - v. Openings and entrances
- d. Exterior Landscape:

- i. Parking lots
- ii. Walkways
- iii. Integrity, safety, and functionality
- iv. Lighting
- v. Athletic Fields & Equipment specific to Middle Schools and High School
- e. Space planning/Use:
  - i. Instructional Learning Spaces
    - 1. lighting
    - 2. furniture
    - 3. storage
    - 4. technology
    - 5. instructional
  - ii. Administrative Offices and Small Group Meeting Spaces
  - iii. Restrooms
  - iv. ADA Accessibility
  - v. Social Gathering Spaces
  - vi. Parking spaces
  - vii. Traffic Pattern/Flow Parent & Bus drop-off & pick-up
  - viii. Interior Finishes
  - ix. Technology
- f. <u>CPTED</u>: Crime Prevention through Environmental Design
  - Concepts and Recommendations for Landscape surrounding the school
  - ii. Identified deficiencies
  - iii. Playground and Activities Area Assessment Reports

### 2023-24 School Year (Summer 2024)



|      |  | Bittersweet | 2024 |  |
|------|--|-------------|------|--|
| 2024 |  |             |      |  |
|      |  |             | 0    |  |



|      |                           |          |               | Elm Road  | 2024      |
|------|---------------------------|----------|---------------|---|-----------|
| 2024 | Facilities / Maintenance  | Elm Road | Service       | Roof Replacement & Provide Gutters                                |           |
| 2024 | Facilities / Maintenance  | Elm Road | Service       | Membrane Replacement  |           |
| 2024 | District Initiative       | Elm Road | Refurbishment | Interior Improvements (Classroom LED Lights, Ceilings, and Paint) |           |
| 2024 | Facilities / Maintenance  | Elm Road | Service       | Fire Alarm Panel Replacement / Upgrade                            |           |
| 2024 | Principal Identified Need | Elm Road | Service       | Interventionist Office / Classroom Interactive TV                 |           |
|      |                           |          |               |   | 2,394,000 |



|      |                           |              |         | Elsie Rogers                                      | 2024    |
|------|---------------------------|--------------|---------|---|---------|
| 2024 | District Initiative       | Elsie Rogers | Service | Zones of Regulation and Sensory Rooms Improvement |         |
| 2024 | Facilities / Maintenance  | Elsie Rogers | Service | Replace Cooling Tower Pumps                       |         |
| 2024 | Principal Identified Need | Elsie Rogers | Service | Kindergarten Wall and Access Improvement          |         |
|      | -                         |              |         |   | 450 000 |



|      |                          |         |               | Horizon  | 2024    |
|------|--------------------------|---------|---------------|--|---------|
| 2024 | Facilities / Maintenance | Horizon | Service       | Gutter, Downspout, and Perimeter Drain Improvement |         |
| 2024 | Facilities / Maintenance | Horizon | Refurbishment | Paint Exterior Main Entry Canopy                   |         |
|      |                          |         |               |  | 165,000 |



|      | Madison | 2024 |
|------|---------|------|
| 2024 |         |      |
|      |         | 0    |



|      |                          |            |         | Mary Frank                                      | 2024    |
|------|--------------------------|------------|---------|---|---------|
| 2024 | Facilities / Maintenance | Mary Frank | Service | Fire Alarm Replacement                          |         |
| 2024 | Facilities / Maintenance | Mary Frank | Service | Mill and Asphalt South (Front) Lot & Play Areas |         |
|      |                          |            |         |   | 210.000 |



|   | Meadow's Edge                                | 2024   |
|---|--|--------|
| 2024 Facilities / Maintenance Meadow's Edge Service | Fire Alarm Devices (Panel already completed) |        |
|   |  | 60,000 |



|      |                          |       |         | Moran   | 2024    |
|------|--------------------------|-------|---------|---|---------|
| 2024 | Facilities / Maintenance | Moran | Service | Cooling Tower Replacement                         |         |
| 2024 | Facilities / Maintenance | Moran | Service | Underground Storage Tank - Correction & Generator |         |
| 2024 | Facilities / Maintenance | Moran | Service | Fire Alarm Replacement / Upgrade                  |         |
| 2024 | Facilities / Maintenance | Moran | Service | Motorized Shades in clerestories                  |         |
|      |                          |       |         |   | 970 000 |



|                               |            |         | Northpoint                                      | 2024 |
|-------------------------------|------------|---------|---|------|
| 2024 Facilities / Maintenance | Northpoint | Service | **Replacing Chiller - part of 2023 Improvements |      |
|                               |            |         |   | 0    |



|     |                             |               |               | Prairie vista                                 | 2024      |
|-----|-----------------------------|---------------|---------------|---|-----------|
| 202 | 4 Facilities / Maintenance  | Prairie Vista | Service       | Roof Replacement & Add Gutters and Downspouts |           |
| 202 | 4 District Initiative       | Prairie Victa | Service       | Tenni: Court Replacement                      |           |
| 202 | 4 District Initiative       | Prairie Vista | Service       | Tractor / Salt Storage                        |           |
| 202 | 4 Facilities / Maintenance  | Prairie Vista | Service       | Boiler Replacement (4) needed                 |           |
| 202 | 4 Principal Identified Need | Prairie Vista | Refurbishment | Cafeteria Floor Replacement                   |           |
|     |                             |               |               |   | 2,165,000 |



|      |                          |             |               | Walt Disney   | 2024    |
|------|--------------------------|-------------|---------------|---|---------|
| 2024 | Facilities / Maintenance | Walt Dinney | Service       | Major Mechanical Upgrade - 2 pipe / 4 pipe Replacement                                    |         |
| 2024 | District Initiative      | Walt Dinney | Refurbishment | Classroom Improvements (LED Lights, Ceilings, Paint, Flooring, and Permanent Wall Install |         |
|      |                          |             |               |   | 740,000 |



|                               |         |         | Grissom                               | 2024    |
|-------------------------------|---------|---------|---------------------------------------|---------|
| 2024 Facilities / Maintenance | Grissom | Service | Domestic Hot Water Heater Replacement |         |
|                               |         |         |                                       | 105,000 |



|      |                           |           |               | Schmucker   | 2024    | L |
|------|---------------------------|-----------|---------------|---|---------|---|
| 2024 | Principal Identified Need | Schmucker | Refurbishment | Learning Center Chairs and Community Meeting Improvements |         |   |
| 2024 | Principal Identified Need | Schmucker | Refurbishment | Young Adult - Fencing Improvement                         |         | l |
|      |                           |           |               |   | 100.000 | L |



|      |                           |           |               | Discovery   | 2024 |
|------|---------------------------|-----------|---------------|---|------|
| 2024 | Facilities / Maintenance  | Discovery | Service       | Chiller Replacement                                     |      |
| 2024 | Facilities / Maintenance  | Discovery | Refurbishment | 8th Grade Science Room Remodel                          |      |
| 2024 | Principal Identified Need | Discovery | Refurbishment | Gym Floor Reconditioning                                |      |
| 2024 | Principal Identified Need | Discovery | Refurbishment | Cafeteria Stage Curtain Replacement                     |      |
| 2024 | Safety & Security         | Discovery | Service       | Door E - handicap replacement / enhancement ADA openers |      |
| 2024 | Safety & Security         | Discovery | Safety        | Emergency Gas Shut Off for Science Labs                 |      |

1,520,000



|      |                           |      |               | Penn  | 2024      |
|------|---------------------------|------|---------------|---|-----------|
| 2024 | District Initiative       | Penn | Service       | AHU & Trane - 2 pipe & 4 pipe engineering and design      |           |
| 2024 | District Initiative       | Penn | Safety        | Synthetic Football Field & Track Replacement              |           |
| 2024 | Safety & Security         | Penn | Safety        | Student drop-off and pick up expansion                    |           |
| 2024 | Facilities / Maintenance  | Penn | Service       | Update Pool Equipment                                     |           |
| 2024 | Principal Identified Need | Penn | Service       | Arena Sound System Replacement                            |           |
| 2024 | District Initiative       | Penn | Refurbishment | Freed Field LED Light Upgrade and Power Feed Improvements |           |
| 2024 | Facilities / Maintenance  | Penn | Service       | Orchestra Pit Replacement (based on Quote)                |           |
| 2024 | District Initiative       | Penn | Service       | Pool Power Room Improvement:                              |           |
| 2024 | Facilities / Maintenance  | Penn | Service       | Window and akylight replacement at media center (1972)    |           |
| 2024 | Principal Identified Need | Penn | Refurbishment | Soccer Scoreboard Replacement                             |           |
| 2024 | Facilities / Maintenance  | Penn | Service       | Replace Entry Doors                                       |           |
| 2024 | Principal Identified Need | Penn | Service       | Industrial Technology Machine / Tool Replacement          |           |
| 2024 | District Initiative       | Penn | Service       | Instrument Repair and Replacement Plan (all of PHM)       |           |
| 2024 | Safety & Security         | Penn | Safety        | Digital Video Camera Replacement                          |           |
| 2024 | Principal Identified Need | Penn | Service       | Fitness Center Equipment / Improvement                    |           |
| 2024 | Principal Identified Need | Penn | Service       | Furniture   |           |
| 2024 | Facilities / Maintenance  | Penn | Service       | Replace AHU in pool equipment room                        |           |
|      |                           |      |               |   | 8,700,000 |

|      |  | Pennway | 2024 |
|------|--|---------|------|
| 2024 |  |         |      |
|      |  |         | 0    |

|      |                           |                |               | Transportation                     | 2024    |
|------|---------------------------|----------------|---------------|------------------------------------|---------|
| 2024 | Facilities / Maintenance  | Transportation | Service       | Bus Lift Replacement (Phase II)    |         |
| 2024 | Principal Identified Need | Transportation | Service       | Replace the Compressor             |         |
| 2024 | Principal Identified Need | Transportation | Refurbishment | Mise Interior Improvements         |         |
| 2024 | Safety & Security         | Transportation | Safety        | Digital Handheld Radio Replacement |         |
|      |                           |                |               |                                    | 751 000 |

751,000



|      |                           |     |               | ESC                              | 2024  |
|------|---------------------------|-----|---------------|----------------------------------|-------|
| 2024 | Principal Identified Need | ESC | Refurbishment | Interior & Exterior Improvements |       |
|      |                           |     |               |                                  | 5,000 |

|                               |     |        | ssc                   | 2024   |
|-------------------------------|-----|--------|-----------------------|--------|
| 2024 Facilities / Maintenance | SSC | Safety | Shop Tool Replacement |        |
|                               |     |        |                       | 15.000 |

|      |  | Bank Building | 2024 |
|------|--|---------------|------|
| 2024 |  | •             |      |
|      |  |               | 0    |

|      |                          |          |               | District  | 2024 |
|------|--------------------------|----------|---------------|---|------|
| 2024 | District Initiative      | District | Service       | Professional Services                               |      |
| 2024 | District Initiative      | District | Safety        | Playground / Outdoor Equipment Replacement & Repair |      |
| 2024 | District Initiative      | District | Service       | Non-Bus Corporation Vehicle Replacement             |      |
| 2024 | Facilities / Maintenance | District | Service       | Asphalt Replacement & Repairs                       |      |
| 2024 | District Initiative      | District | Service       | Boiler Replacement Cycle                            |      |
| 2024 | District Initiative      | District | Service       | Cost of Issuance                                    |      |
| 2024 |                          | District | Service       | Masonry Inspection & Repair                         |      |
| 2024 | District Initiative      | District | Refurbishment | Educational Furniture Replacement                   |      |
| 2024 | Safety & Security        | District | Safety        | Tree Trimming & Landscaping Improvements (CPTED)    |      |
| 2024 | Facilities / Maintenance | District | Safety        | Playground Mulch                                    |      |





| 2024 | District Initiative      | District | Service | Technology - "ring" campus and exterior / interior wifi improvements          |  |
|------|--------------------------|----------|---------|---|--|
| 2024 | Facilities / Maintenance | District | Service | Mechanical / Electrical Repair  |  |
| 2024 | Facilities / Maintenance | District | Service | Door and Window Resealing and Replacement                                     |  |
| 2024 | Safety & Security        | District | Safety  | Radio Repairs & Equipment   |  |
| 2024 | District Initiative      | District | Service | Upgrade Wireless Networking, Projectors, and Classroom Technology Replacement |  |
| 2024 | Safety & Security        | District | Safety  | District Camera Replacement   |  |
| 2024 | Safety & Security        | District | Safety  | Security Technology Upgrades  |  |
| 2024 | Safety & Security        | District | Safety  | Security Window Film Upgrades   |  |
| 2024 | District Initiative      | District | Service | Custodial/Maintenance equipment   |  |
| 2024 | District Initiative      | District | Service | HS & MS Riding Cleaning Equipment   |  |
| 2024 | District Initiative      | District | Service | Outdoor Grounds Equipment   |  |
| 2024 | Facilities / Maintenance | District | Service | Roof repairs  |  |
| 2024 | Facilities / Maintenance | District | Service | Water Softener Replacement  |  |
| 2024 | District Initiative      | District | Service | Sport Lighting Service Work   |  |
| 2024 | Safety & Security        | District | Safety  | Fire inspection deficiency corrections  |  |
| 2024 | Facilities / Maintenance | District | Service | Emergency Power Modifications (added circuits)                                |  |
| 2024 | Facilities / Maintenance | District | Service | Frequency Drives for Elementaries (Maintenance)                               |  |
| 2024 | Safety & Security        | District | Safety  | Fire Extinguisher Replacement   |  |
| 2024 | Safety & Security        | District | Safety  | AED Replacement Cycle   |  |
| 2024 | Facilities / Maintenance | District | Service | Sidewalk Replacement  |  |
| 2024 | District Initiative      | District | Safety  | Improved School Interior / Exterior Signage                                   |  |

6,650,000

25,000,000

### 2024 CAPITAL IMPROVEMENTS BY AMOUNT

| 1 2                          | 024          | District Initiative       | District                        | Service                             | Professional Services   | 3,000,000                  |
|------------------------------|--------------|---------------------------|---------------------------------|-------------------------------------|---|----------------------------|
| _                            | 2024         | District Initiative       | Penn                            | Service                             | AHU & Trane - 2 pipe & 4 pipe engineering and design                                      | 2,250,000                  |
|                              | 2024         | Safety & Security         | Penn                            | Safety                              | Student drop-off and pick up expansion  | 1.800.000                  |
|                              | 2024         | District Initiative       | Penn                            | Safety                              | Synthetic Football Field & Track Replacement  | 1,700,000                  |
|                              |              | Facilities / Maintenance  | Discovery                       | Service                             | Chiller Replacement   | 1,125,000                  |
| -                            |              | Facilities / Maintenance  | Prairie Vista                   | Service                             | Roof Replacement & Add Gutters and Downspouts   | 1,075,000                  |
|                              | 2024         | District Initiative       | Elm Road                        | Refurbishment                       | Interior Improvements (Classroom LED Lights, Ceilings, and Paint)                         | 1,000,000                  |
|                              |              | Facilities / Maintenance  | Elm Road                        | Service                             | Membrane Replacement  | 810,000                    |
|                              |              | Facilities / Maintenance  |                                 |                                     | •   | 750,000                    |
| _                            |              |                           | Penn                            | Service                             | Update Pool Equipment   |                            |
|                              | 2024         | District Initiative       | Prairie Vista                   | Service                             | Tennis Court Replacement  | 650,000                    |
|                              |              | Principal Identified Need | Penn                            | Service                             | Arena Sound System Replacement  | 650,000                    |
| _                            |              | Facilities / Maintenance  | Transportation                  | Service                             | Bus Lift Replacement (Phase II)   | 650,000                    |
| 13 2                         |              | District Initiative       | District                        | Safety                              | Playground / Outdoor Equipment Replacement & Repair                                       | 600,000                    |
|                              |              | Facilities / Maintenance  | Moran                           | Service                             | Underground Storage Tank - Correction & Generator   | 525,000                    |
|                              |              | Facilities / Maintenance  | Elm Road                        | Service                             | Roof Replacement & Provide Gutters  | 480,000                    |
|                              |              | Facilities / Maintenance  | Penn                            | Service                             | Orchestra Pit Replacement (based on Quote)  | 450,000                    |
|                              | 2024         | District Initiative       | District                        | Service                             | Upgrade Wireless Networking, Projectors, and Classroom Technology Replacement             | 450,000                    |
|                              | 2024         | District Initiative       | Walt Disney                     | Refurbishment                       | Classroom Improvements (LED Lights, Ceilings, Paint, Flooring, and Permanent Wall Install | 425,000                    |
| 19 2                         | 2024         | District Initiative       | Penn                            | Refurbishment                       | Freed Field LED Light Upgrade and Power Feed Improvements                                 | 375,000                    |
| 20 2                         | 2024         | District Initiative       | District                        | Service                             | Non-Bus Corporation Vehicle Replacement   | 350,000                    |
| 21 2                         | 2024         | Facilities / Maintenance  | Walt Disney                     | Service                             | Major Mechanical Upgrade - 2 pipe / 4 pipe Replacement                                    | 315,000                    |
|                              |              | Principal Identified Need | Elsie Rogers                    | Service                             | Kindergarten Wall and Access Improvement  | 280,000                    |
| _                            | 2024         | District Initiative       | Penn                            | Service                             | Pool Power Room Improvements  | 275,000                    |
|                              |              | Facilities / Maintenance  | Moran                           | Service                             | Cooling Tower Replacement   | 250,000                    |
| 25 2                         |              | District Initiative       | District                        | Service                             | Cost of Issuance  | 250,000                    |
| 26 2                         |              | District Initiative       | Prairie Vista                   | Service                             | Tractor / Salt Storage  | 200,000                    |
|                              |              | Facilities / Maintenance  | Prairie Vista                   | Service                             | Boiler Replacement (4) needed   | 200,000                    |
|                              |              | Facilities / Maintenance  |                                 | Refurbishment                       | 8th Grade Science Room Remodel  | 200,000                    |
|                              | 2024         | District Initiative       | District                        | Service                             | Boiler Replacement Cycle  | 200,000                    |
|                              |              | Facilities / Maintenance  | Moran                           | Service                             | Fire Alarm Replacement / Upgrade  | 175,000                    |
| _                            |              | Facilities / Maintenance  | Horizon                         | Service                             | Gutter, Downspout, and Perimeter Drain Improvement  | 150,000                    |
| _                            |              | Facilities / Maintenance  |                                 |                                     |   | 150,000                    |
|                              |              |                           | District                        | Service                             | Asphalt Replacement & Repairs   | -                          |
| 33 2                         |              | District Initiative       | District                        | Service                             | Masonry Inspection & Repair   | 150,000                    |
| 34 2                         |              | Safety & Security         | District                        | Safety                              | Security Window Film Upgrades   | 150,000                    |
| 35 2                         |              | Safety & Security         | District                        | Safety                              | Tree Trimming & Landscaping Improvements (CPTED)  | 125,000                    |
| 36 2                         |              | District Initiative       | Elsie Rogers                    | Service                             | Zones of Regulation and Sensory Rooms Improvement   | 120,000                    |
|                              |              | Facilities / Maintenance  | Mary Frank                      | Service                             | Fire Alarm Replacement  | 120,000                    |
| _                            |              |                           | Penn                            | Service                             | Window and skylight replacement at media center (1978)                                    | 120,000                    |
|                              |              | Facilities / Maintenance  | District                        | Safety                              | Playground Mulch  | 120,000                    |
|                              | 2024         | District Initiative       | District                        | Service                             | Technology - "ring" campus and exterior / interior wifi improvements                      | 110,000                    |
| _                            |              | Facilities / Maintenance  | Grissom                         | Service                             | Domestic Hot Water Heater Replacement   | 105,000                    |
|                              |              | Facilities / Maintenance  | Elm Road                        | Service                             | Fire Alarm Panel Replacement / Upgrade  | 100,000                    |
| 43 2                         |              | District Initiative       | District                        | Refurbishment                       | Educational Furniture Replacement   | 100,000                    |
|                              |              | Facilities / Maintenance  | Mary Frank                      | Service                             | Mill and Asphalt South (Front) Lot & Play Areas   | 90,000                     |
| 45 2                         | 2024         | District Initiative       | District                        | Service                             | HS & MS Riding Cleaning Equipment   | 80,000                     |
|                              |              | Principal Identified Need |                                 | Refurbishment                       | Gym Floor Reconditioning  | 75,000                     |
| 47 2                         | 2024         | Facilities / Maintenance  | Penn                            | Service                             | Replace Entry Doors   | 75,000                     |
| 48 2                         | 2024         | Principal Identified Need | Transportation                  | Service                             | Replace the Compressor  | 75,000                     |
|                              |              | Facilities / Maintenance  | District                        | Service                             | Mechanical / Electrical Repair  | 75,000                     |
|                              |              | Facilities / Maintenance  | District                        | Service                             | Door and Window Resealing and Replacement   | 75,000                     |
| 51 2                         |              | Safety & Security         | District                        | Safety                              | Radio Repairs & Equipment   | 75,000                     |
|                              | 2024         | Safety & Security         | District                        | Safety                              | District Camera Replacement   | 75,000                     |
|                              | 2024         | Safety & Security         | District                        | Safety                              | Security Technology Upgrades  | 75,000                     |
| _                            |              | Facilities / Maintenance  | District                        | Service                             | Sidewalk Replacement  | 75,000                     |
|                              |              | Facilities / Maintenance  |                                 | Service                             | Fire Alarm Devices (Panel already completed)  | 60,000                     |
|                              |              | Principal Identified Need | )                               | Refurbishment                       | Learning Center Chairs and Community Meeting Improvements                                 | 60,000                     |
|                              | 2024         | District Initiative       | District                        | Service                             | Custodial/Maintenance equipment   | 60,000                     |
|                              |              | Facilities / Maintenance  | Elsie Rogers                    | Service                             | Replace Cooling Tower Pumps   | 50,000                     |
|                              |              |                           |                                 |                                     |   | 50,000                     |
|                              | 2024         | Safety & Security         | Discovery                       | Service                             | Door E - handicap replacement / enhancement ADA openers                                   |                            |
|                              |              | Principal Identified Need | Penn                            | Refurbishment                       | Soccer Scoreboard Replacement   | 50,000                     |
| വി                           |              | Principal Identified Need | Penn                            | Service                             | Industrial Technology Machine / Tool Replacement  | 50,000                     |
|                              |              | District Initiative       | Penn                            | Service                             | Instrument Repair and Replacement Plan (all of PHM)                                       | 50,000                     |
| 62 2                         | 100          | Safety & Security         | Penn                            | Safety                              | Digital Video Camera Replacement  | 50,000                     |
| 62 2<br>63 2                 |              |                           | ;                               |                                     |   |                            |
| 62 2<br>63 2<br>64 2         | 2024         | District Initiative       | District                        | Service                             | Outdoor Grounds Equipment   | 50,000                     |
| 62 2<br>63 2<br>64 2<br>65 2 | 2024<br>2024 |                           | District District Prairie Vista | Service<br>Service<br>Refurbishment | Outdoor Grounds Equipment  Roof repairs  Cafeteria Floor Replacement                      | 50,000<br>50,000<br>40,000 |

| 67 2024 | Principal Identified Need | Schmucker      | Refurbishment | Young Adult - Fencing Improvement                 | 40,000     |
|---------|---------------------------|----------------|---------------|---|------------|
| 68 2024 | Safety & Security         | Discovery      | Safety        | Emergency Gas Shut Off for Science Labs           | 40,000     |
| 69 2024 | Facilities / Maintenance  | Penn           | Service       | Replace AHU in pool equipment room                | 35,000     |
| 70 2024 | Facilities / Maintenance  | District       | Service       | Water Softener Replacement                        | 35,000     |
| 71 2024 | Principal Identified Need | Discovery      | Refurbishment | Cafeteria Stage Curtain Replacement               | 30,000     |
| 72 2024 | District Initiative       | District       | Service       | Sport Lighting Service Work                       | 30,000     |
| 73 2024 | Safety & Security         | District       | Safety        | Fire inspection deficiency corrections            | 30,000     |
| 74 2024 | Facilities / Maintenance  | District       | Service       | Emergency Power Modifications (added circuits)    | 25,000     |
| 75 2024 | Facilities / Maintenance  | District       | Service       | Frequency Drives for Elementaries (Maintenance)   | 25,000     |
| 76 2024 | District Initiative       | District       | Safety        | Improved School Interior / Exterior Signage       | 25,000     |
| 77 2024 | Facilities / Maintenance  | Moran          | Service       | Motorized Shades in clerestories                  | 20,000     |
| 78 2024 | Principal Identified Need | Transportation | Refurbishment | Misc Interior Improvements                        | 20,000     |
| 79 2024 | Safety & Security         | District       | Safety        | Fire Extinguisher Replacement                     | 20,000     |
| 80 2024 | Facilities / Maintenance  | Horizon        | Refurbishment | Paint Exterior Main Entry Canopy                  | 15,000     |
| 81 2024 | Facilities / Maintenance  | SSC            | Safety        | Shop Tool Replacement                             | 15,000     |
| 82 2024 |                           | District       | Safety        | AED Replacement Cycle                             | 15,000     |
|         | Principal Identified Need |                | Service       | Fitness Center Equipment / Improvement            | 10,000     |
| 84 2024 | Principal Identified Need | Penn           | Service       | Furniture   | 10,000     |
| 85 2024 | Safety & Security         | Transportation | Safety        | Digital Handheld Radio Replacement                | 6,000      |
| 86 2024 | Principal Identified Need | ESC            | Refurbishment | Interior & Exterior Improvements                  | 5,000      |
| 87 2024 | Principal Identified Need | Elm Road       | Service       | Interventionist Office / Classroom Interactive TV | 4,000      |
|         |                           |                |               |   | 25,000,000 |